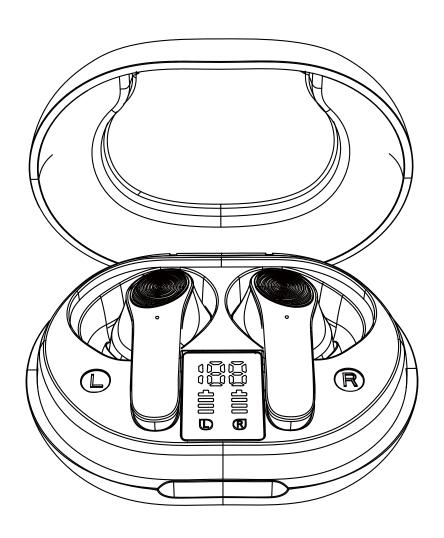
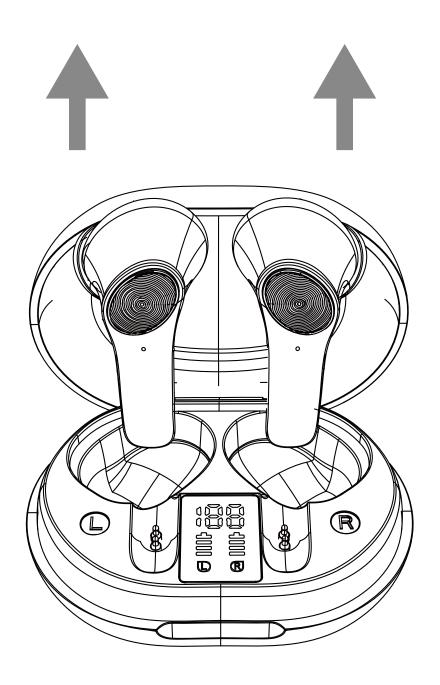
BWOO®

TRUE WIRELESS STEREO

BW65



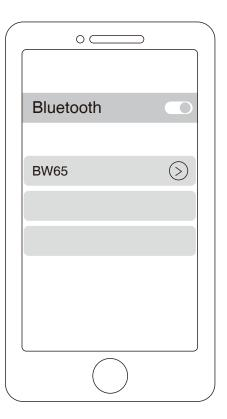
1.Power On, Pairing, And Connecting To Device A.Automatic ON when BW65 is taken out of charging case



B. Tunebuds will automatically enter pairing mode. Turn on bluetooth on the mobile phone, click search for the device Choose "BW65" to connect.

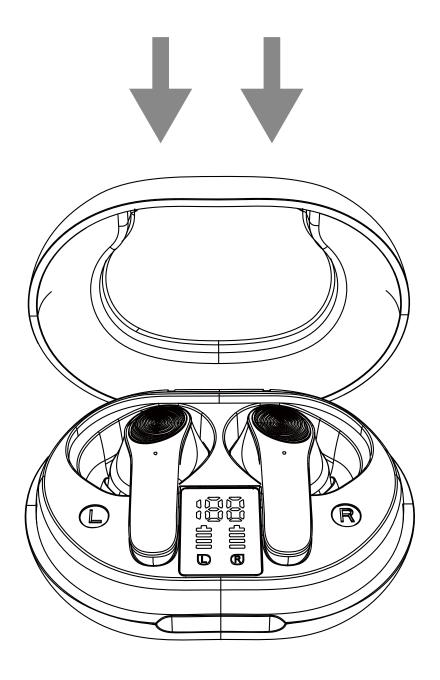
Note: When BW65 and mobile phone are disconnected due to distance, Tunebuds will automatically attempt to reconnect for 3 minutes



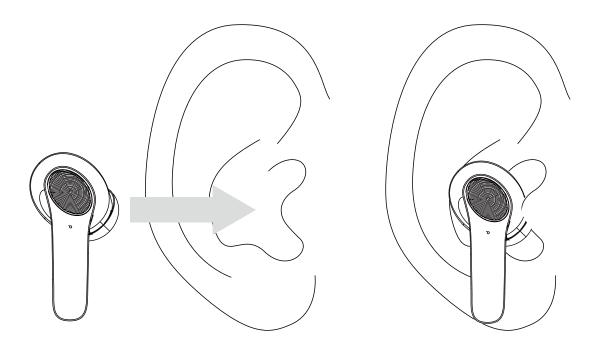


C. Or put it back in the charging case and close the lid. Tunebuds will automatically shut down and enter the charging mode. Tunebuds will automatically turn-off if:

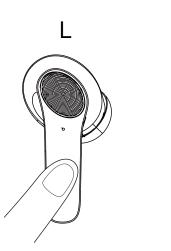
·there is no connection in 5 minutes, or when the battery voltage drops to 3V

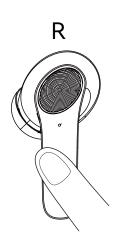


INSERT EARPHONES



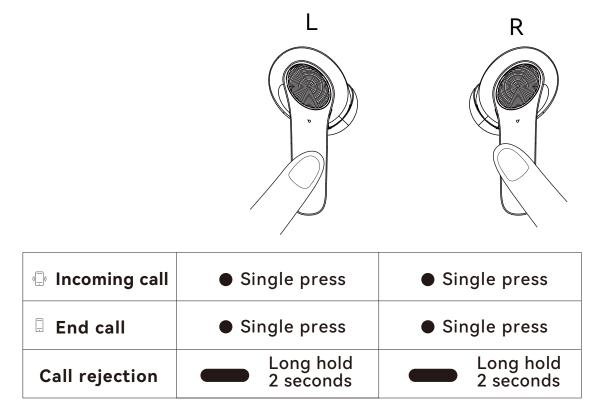
MUSIC OPERATIONS





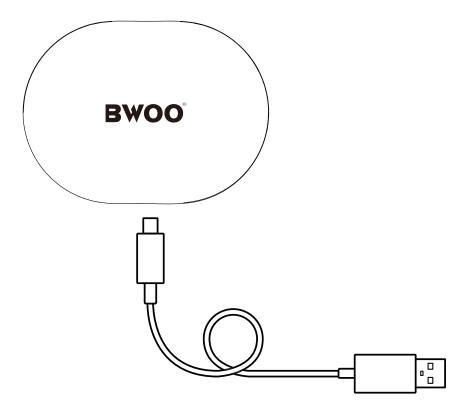
⊳∥ Play/Pause	Single press	Single press
> Next		● ● Double press
< Previous	● ● Double press	
+ Volume	●●● Three press	
— Volume		●●● Three press
Start Voice Assistant	● ● Four press	● ● Four press

CALL OPERATIONS

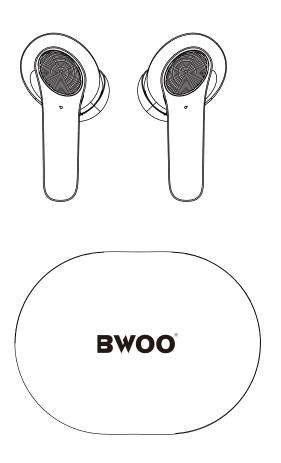


CHARGING

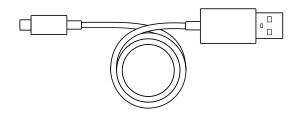
Note: Please use the original charger wire to charge the headset. Do not use fast charging to avoid damage or reduce the service life of the headset.



BOX OVERVIEW







BWOO

https://bwoohk.com