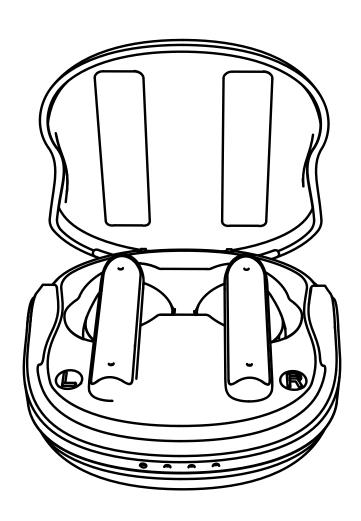
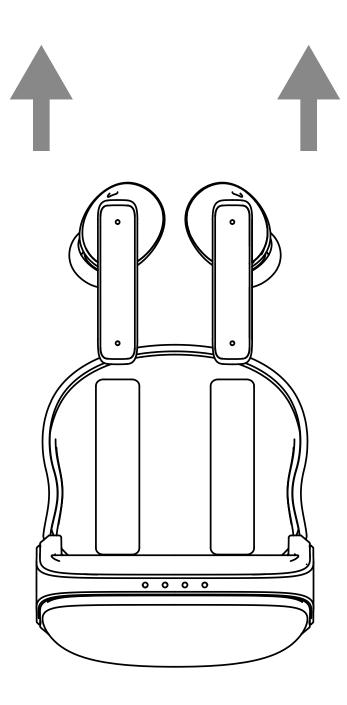
## BWOO®

## TRUE WIRELESS STEREO

**BW73** 



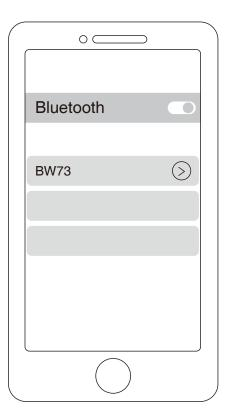
### 1.Power On, Pairing, And Connecting To Device A.Automatic ON when BW73 is taken out of charging case



### B. Tunebuds will automatically enter pairing mode. Turn on bluetooth on the mobile phone, click search for the device Choose "BW73" to connect.

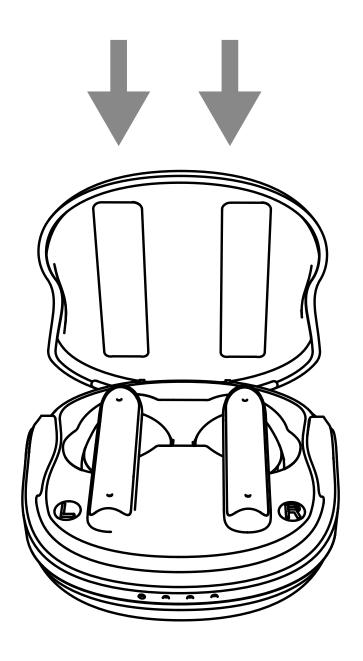
Note: When BW73 and mobile phone are disconnected due to distance, Tunebuds will automatically attempt to reconnect for 3 minutes



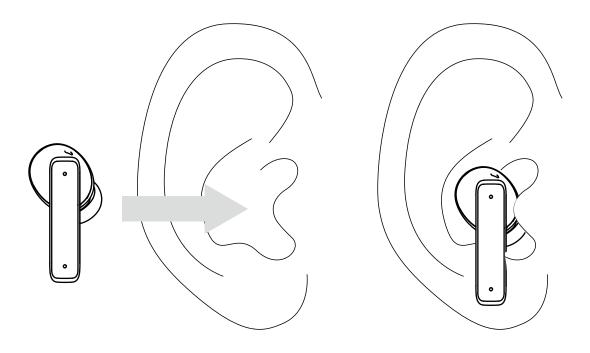


C. Or put it back in the charging case and close the lid. Tunebuds will automatically shut down and enter the charging mode. Tunebuds will automatically turn-off if:

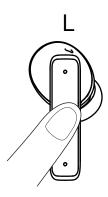
·there is no connection in 5 minutes, or when the battery voltage drops to 3V



#### **INSERT EARPHONES**



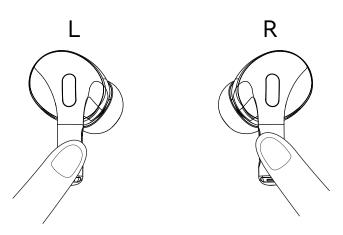
#### **MUSIC OPERATIONS**





>   Play/Pause	<ul><li>Single press</li></ul>	<ul><li>Single press</li></ul>
> Next		● ● ● Triple press
< Previous	● ● ● Triple press	
Start Voice Assistant		● ● Double press
ANC/ENC mode conversion	● ● Double press	

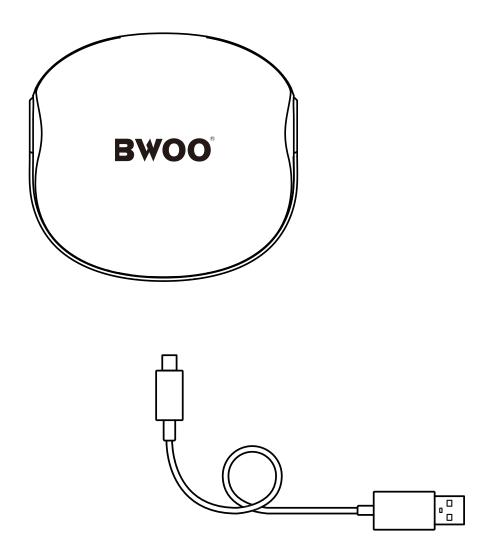
#### **CALL OPERATIONS**




□ Incoming call	<ul><li>Single press</li></ul>	<ul><li>Single press</li></ul>
☐ End call	● ● Double press	● ● Double press
Call rejection	● ● Double press	● ● Double press

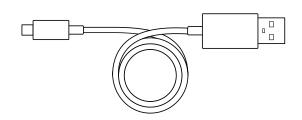
#### **CHARGING**


Note: Please use the original charger wire to charge the headset. Do not use fast charging to avoid damage or reduce the service life of the headset.



#### **BOX OVERVIEW**







# BWOO

https://bwoohk.com