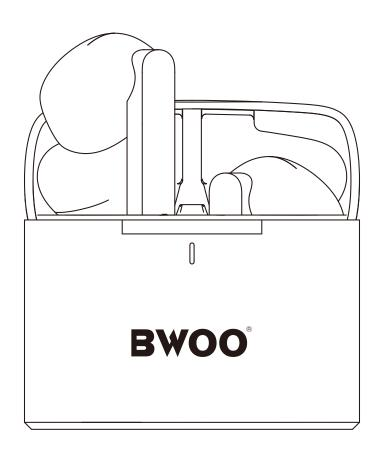
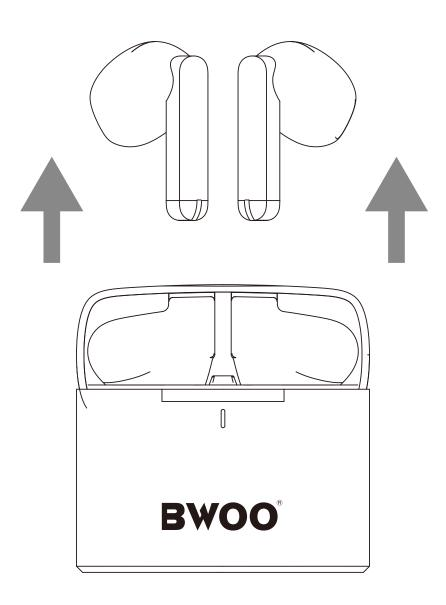
## BWOO®

## TRUE WIRELESS STEREO

**BW67** 



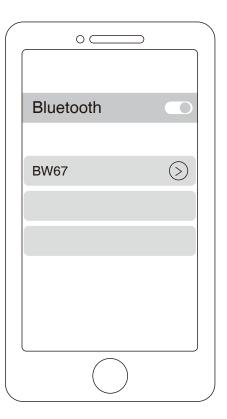
## 1.Power On, Pairing, And Connecting To Device A.Automatic ON when BW67 is taken out of charging case



### B. Tunebuds will automatically enter pairing mode. Turn on bluetooth on the mobile phone, click search for the device Choose "BW67" to connect.

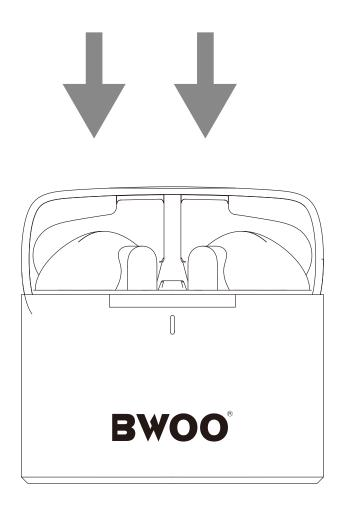
Note: When BW67 and mobile phone are disconnected due to distance, Tunebuds will automatically attempt to reconnect for 3 minutes



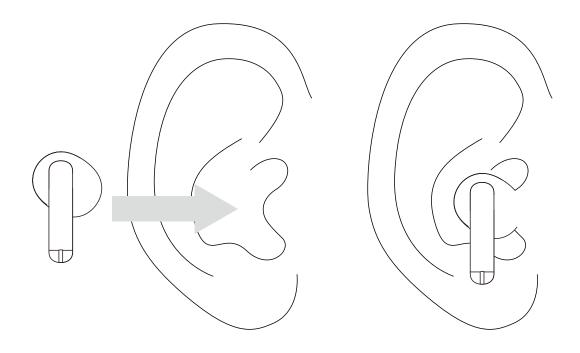


C. Or put it back in the charging case and close the lid. Tunebuds will automatically shut down and enter the charging mode. Tunebuds will automatically turn-off if:

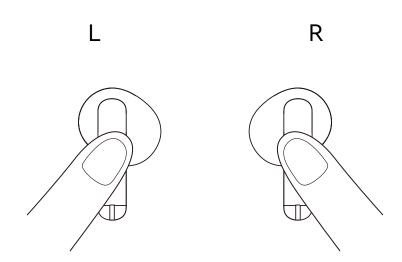
·there is no connection in 5 minutes, or when the battery voltage drops to 3V



#### **INSERT EARPHONES**

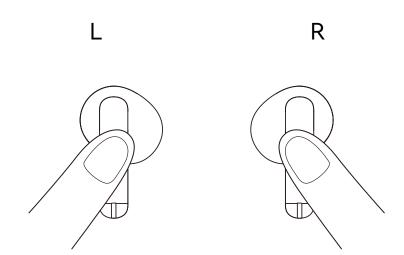


#### **MUSIC OPERATIONS**



D∥ Play/Pause		● ● Double press
> Next		● ● ● Three press
< Previous	● ● ● Three press	
+ Volume		● ● ● Four press
— Volume	● ● ● Four press	
Call voice assistant	● ● Double press	

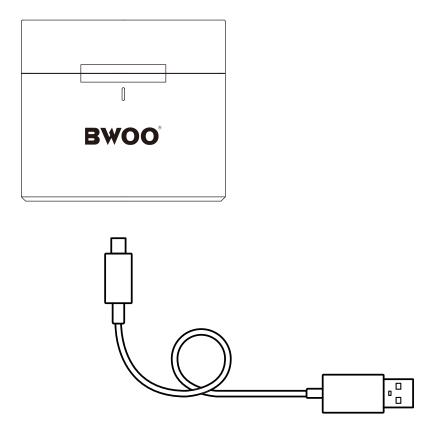
#### **CALL OPERATIONS**



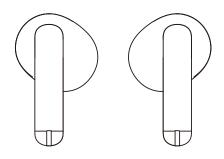
Incoming call	● ● Double press	● ● Double press
- End call	● ● Double press	● ● Double press
Call rejection	● ● ● Three press	● ● ● Three press


#### **CHARGING**

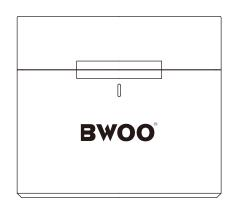
Note: Please use the original charger wire to charge the headset. Do not use fast charging to avoid damage or reduce the service life of the headset.

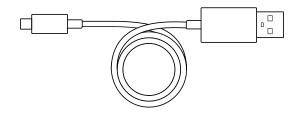


#### **BOX OVERVIEW**









# BWOO

https://bwoohk.com